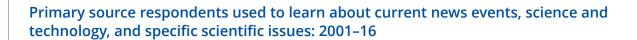
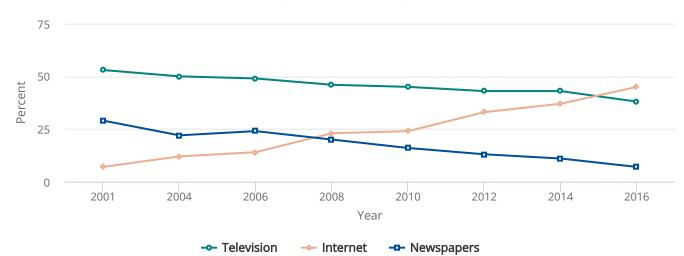


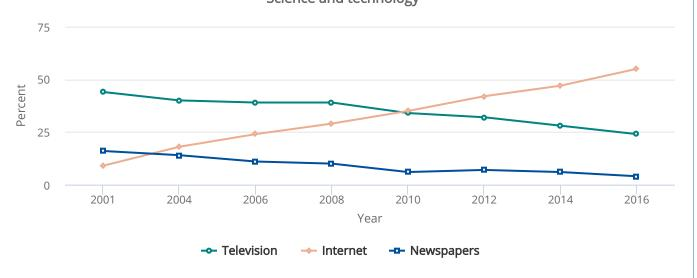
## FIGURE 7-6



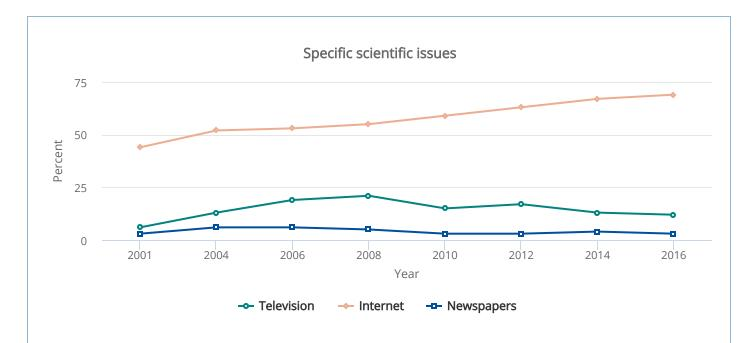




## Science and technology







## Source(s)

National Science Foundation, National Center for Science and Engineering Statistics, Survey of Public Attitudes Toward and Understanding of Science and Technology (2001); University of Michigan, Survey of Consumer Attitudes (2004); NORC at the University of Chicago, General Social Survey (2006–16). See Appendix Table 7-3 through Appendix Table 7-5.

Science and Engineering Indicators 2018